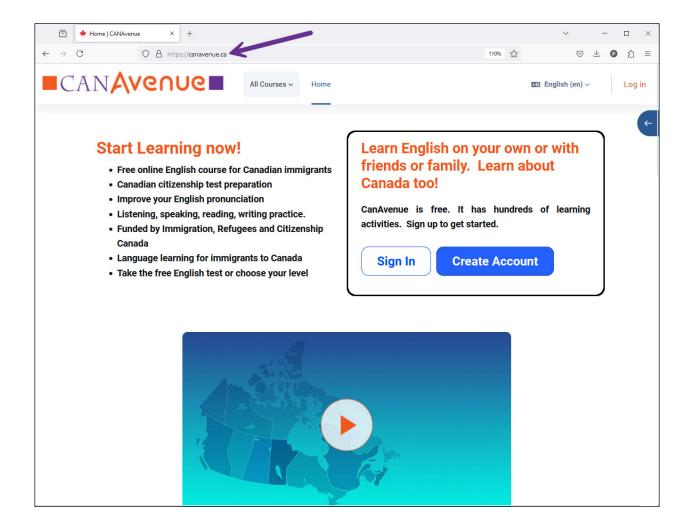


Follow these steps to enrol in a course on CANAvenue.

1. Go to canavenue.ca

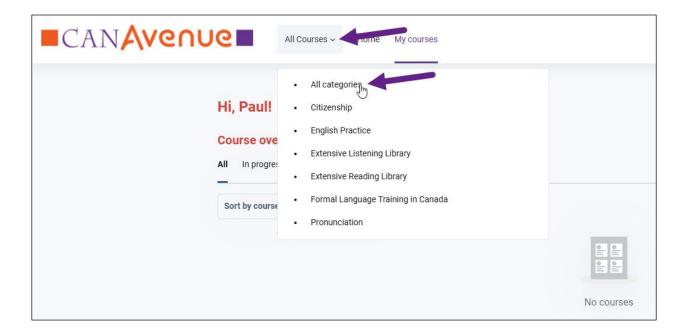


2. Click on the **Sign In** button. Sign in to CANAvenue.

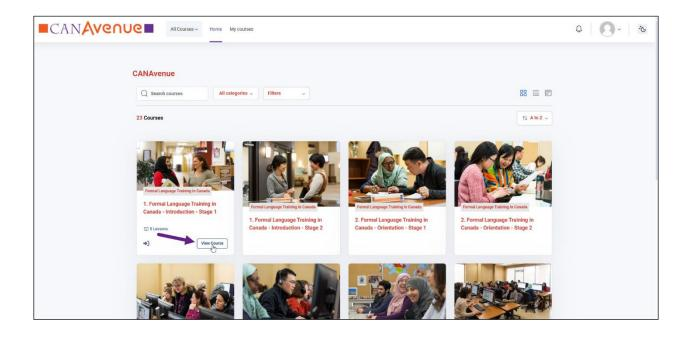




3. On the page that opens, click on the **All Courses** drop-down menu. Select a category or click on **All categories** to see all the courses.



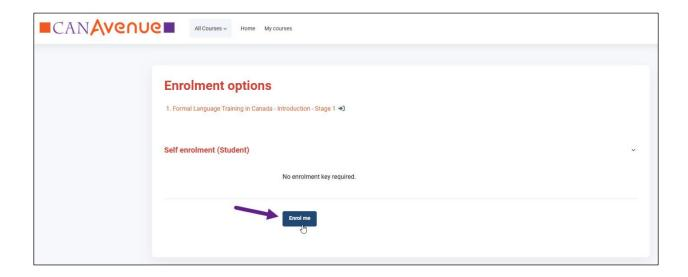
4. Scroll down to see the available courses. When you have selected a course, click on the **View Course** button.



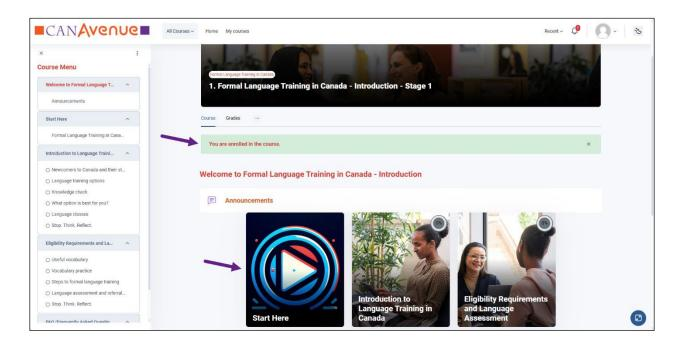


5. The Enrolment options page appears. Click on the **Enrol me** button.

Note: Enrol in as many courses as you like, have fun learning on CANAvenue!

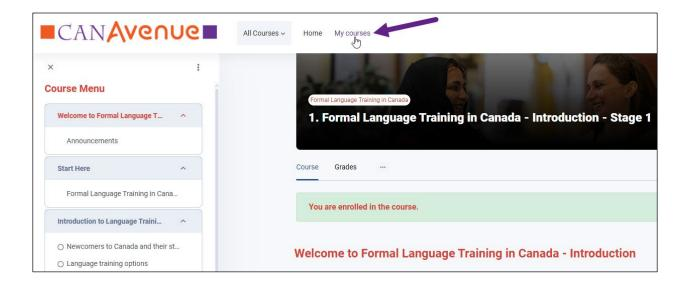


6. The course opens. Click on the **Start Here** section to begin.





7. To view your courses, click on the **My Courses** link at the top of the page.



8. You can view your courses and click on the **View course** button to return to the course.

